

Micro Commercial Components

Micro Commercial Components 20736 Marilla Street Chatsworth CA 91311 Phone: (818) 701-4933 Fax: (818) 701-4939

RS401GL THRU **RS407GL**

Features

- Ideal for printed circuit board
- Reliable low cost construction utilizing molded plastic technique
- High surge current capability
- Silver plated copper leads
- Case Material: Molded Plastic. UL Flammability Classification Rating 94V-0 and MSL Rating 1
- Lead Free Finish/RoHS Compliant (NOTE 1)("P" Suffix designates RoHS Compliant. See ordering information)

Maximum Ratings

- Marking:Type Number
- Operating Temperature: -55°C to +150°C
- Storage Temperature: -55°C to +150°C
- UL Recognized File # E165989

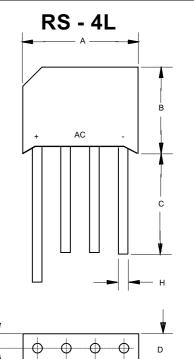
MCC	Device	Maximum	Maximum	Maximum
Catalog	Marking	Recurrent	RMS	DC
Number	_	Peak Reverse	Voltage	Blocking
		Voltage		Voltage
RS401GL	RS401GL	50V	35V	50V
RS402GL	RS402GL	100V	70V	100V
RS403GL	RS403GL	200V	140V	200V
RS404GL	RS404GL	400V	280V	400V
RS405GL	RS405GL	600V	420V	600V
RS406GL	RS406GL	800V	560V	800V
RS407GL	RS407GL	1000V	700V	1000V
lectrical Characteristics @ 25°C Unless Atherwise Specified				

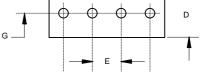
Liectrical gnaracteristics @ 25°g Uniess Utherwise Specified

Average Forward Current	I _{F(AV)}	4.0A	T _A = 50°C
Peak Forward Surge Current	I _{FSM}	200A	8.3ms, half sine
Maximum Forward Voltage Drop Per Element	V _F	1.1V	I _{FM} = 4.0A; T _A = 25°C (Note 2)
Maximum DC Reverse Current At Rated DC Blocking Voltage	I _R	5μΑ 100μΑ	T _A = 25°C T _A = 125°C



4 Amp Single Phase Glass Passivated Bridge Rectifier 50 to 1000 Volts





DIMENSIONS						
5.14	INCHES		MM		NOTE	
DIM	MIN	MAX	MIN	MAX	NOTE	
A	.728	.768	18.50	19.50		
В	.600	.640	15.20	16.30		
С	.750		19.00			
D	.236	.256	6.00	6.50		
Е	.180	.220	4.60	5.60		
G		.083		2.10		
Н	.048	.052	1.20	1.30		

1. High Temperature Solder Exemption Applied, see EU Directive Annex Notes 7 Notes: 2. Pulse Test: Pulse Width 300usec, Duty Cycle 1%

www.mccsemi.com

Revision: 8

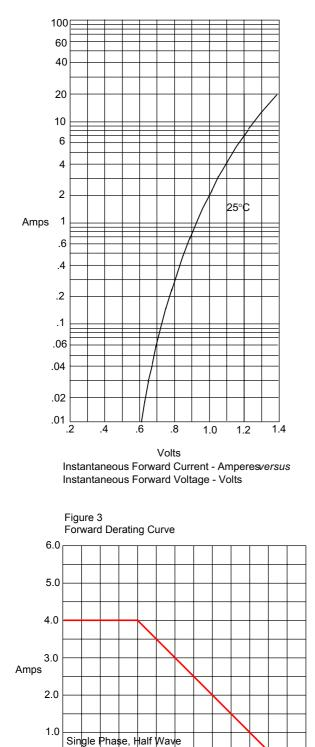
2010/05/12



RS401GL thru RS407GL

Figure 1

Typical Forward Characteristics



Average Forward Rectified Current - Amperes versus Case Temperature - $^\circ \mathrm{C}$

ndudtive

75

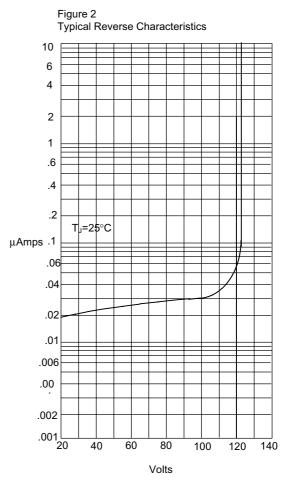
LOa

100

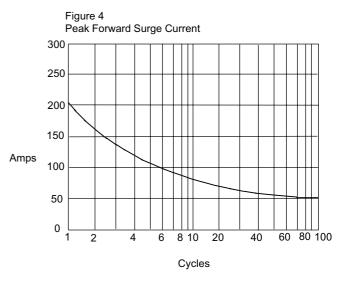
125

150

Micro Commercial Components



Instantaneous Reverse Leakage Current - MicroAmperesersus Percent Of Rated Peak Reverse Voltage - Volts



Peak Forward Surge Current - Amperesversus Number Of Cycles At 60Hz - Cycles

www.mccsemi.com

60∦Īz

25

00

esistive or I

50



Ordering Information

Device	Packing
(Part Number)-BP	Bulk;400pcs/Box

IMPORTANT NOTICE

Micro Commercial Components Corp. reserves the right to make changes without further notice to any product herein to make corrections, modifications, enhancements, improvements, or other changes.
Micro Commercial Components Corp. does not assume any liability arising out of the application or use of any product described herein; neither does it convey any license under its patent rights, nor the rights of others. The user of products in such applications shall assume all risks of such use and will agree to hold Micro Commercial Components Corp. and all the companies whose products are represented on our website, harmless against all damages.

LIFE SUPPORT

MCC's products are not authorized for use as critical components in life support devices or systems

without the expresse written approval of Micro Commercial Components Corporation.

